



SSC 9200

# **System scale**

Optimise the giveaway and maximise productivity

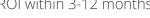


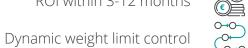




ROI within 3-12 months













# SSC 9200 Levelling scale



The weighing scale SSC9200 optimizes the giveaway of the packed goods.

Integrated in the network, the weights are recorded directly in the central TopControl software.

The intuitive LED display integrated in the display facilitates fast, accurate packing of the products. This avoids overweight and consequently less product is wasted in the packaging process. The high accuracy and speed of the scales and the ease of use allow significant savings.

Productivity is noticeably increased. The production process is traceable and analysable.





# SSC 9200 Levelling scale



#### HIGHLIGHTS



Recording of input batches and waste quantity



Profitmaximisation



ROI 3-12 month



Maximum productivity through intuitive LED display



Giveaway optimisation



Dynamic weight limit control



Packing according to WELMEC 6.4/e for pre-packed goods



Intuitive touch display with integrated LED display



Efficient working time recording through integrated transponder reader



Equalising or withdrawal weighing can be defined per article



Complete control and recording via the TopControl software

#### **TECHNICAL PROPERTIES**

Weighing platform - Sizes	250 x 250 mm 300 x 300 mm 350 x 350 mm 400 x 700 mm with roller conveyor
Power supply	Power supply unit 24V
Electrical power	10W
Protection class	IP65
Interface	WLAN 2.4GHz
Colour LCD touch display	3,2 inch display
Operating languages	DE - IT - EN - ES - CS - FR - SK
(!) Non-verifiable scales for internal use	

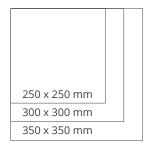
#### **WEIGHING RANGE**

Weighing range	Measuring cell		Stand alone			with roller conveyor	
	Alu	Inox	250 x 250 mm	300 x 300 mm	350 x 350 mm	400 x 700 mm	
			Preload 2,5 kg	Preload 3,5 kg	Preload 5,5 kg	Preload 3,2 kg	
6kg / 1g	×	X	x	×	×		
15kg / 2g	×	Х		X	×		
20kg / 5g	×			×	х		
30kg / 5g		×			×		
15 kg / 5g	х					Х	
30 kg / 10g	Х					Х	



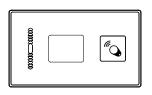


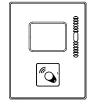
Version	Terminal			Wall Mount			
version	Portrait	Landscape	Centred to platform	Lateral to platform	Horizontal to platform		
Weighing platform 250 x 250 mm	х	x	х	х	х	Х	
Weighing platform 300 x 300 mm	х	х	х	х	х	Х	
Weighing platform 350 x 350 mm	x	x	x	x	x	x	



### Weighing platform Measuring cells Weighing range

Depending on the application, the weighing platforms are available in aluminium or inox in the sizes  $250 \times 250$  mm,  $300 \times 300$  mm and  $350 \times 350$  mm with different weighing ranges (see technical details).







#### Wall mounting

## Terminal Display

The terminal can be connected to the network via LAN or WLAN and thus also to the TopControl software for order processing and analysis. The display convinces with its intuitive colour display combined with the LED bar with which the weight is displayed.

There are 2 versions of the terminal. Depending on the application, it is needed in portrait or landscape format.

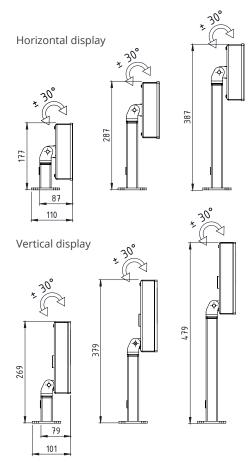
The registration of the workers is done with a transponder directly at the terminal.

## Tripod

#### Wall mount

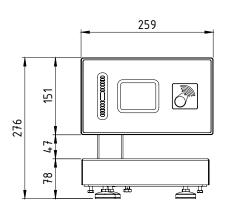
The terminal can be mounted in different ways. There are stands in the variants small, middle and high on which the terminal can be mounted in portrait or landscape format, centred or sideways to the platform.

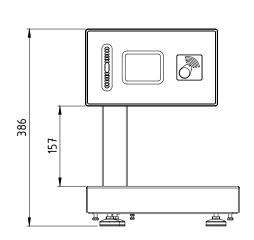
It is also possible to mount the vertical terminal lying next to the platform.

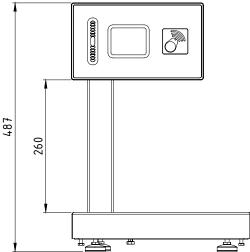


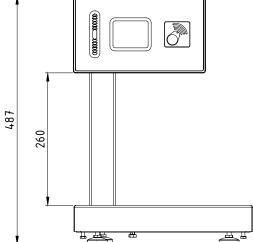


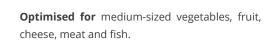
## **Technical drawings**















Fruit

Vegetables

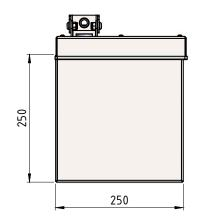


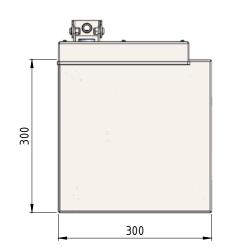


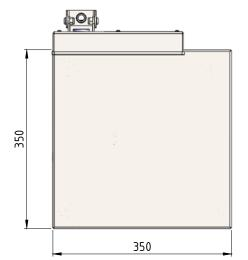
Meat



Cheese



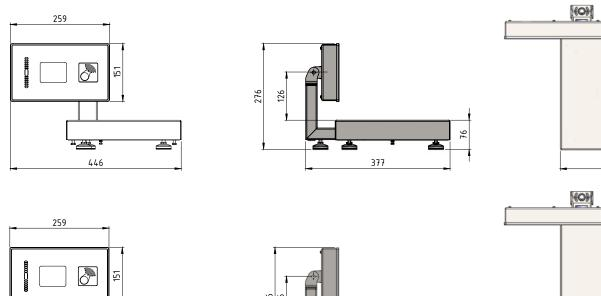




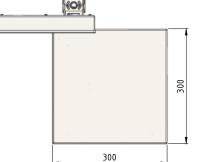
# **■TopControl**Everything in motion

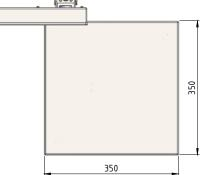
## **Technical drawings**

#\_## 497




427





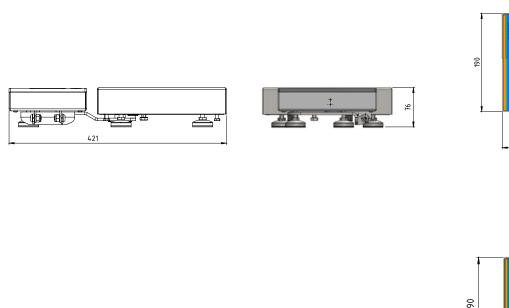
Optimised for medium-sized vegetables, fruit, cheese, meat and fish.

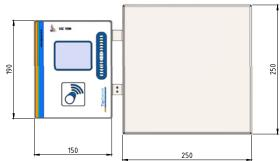


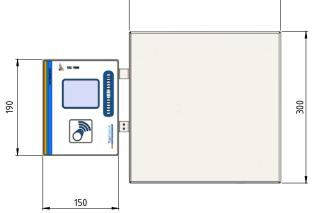


## **Technical drawings**

471








300

Optimised for medium-sized vegetables, fruit, cheese, meat and fish.

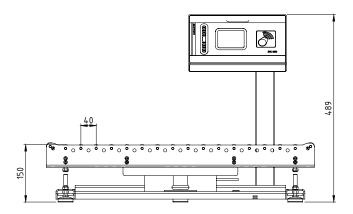


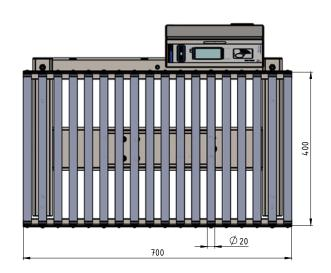


# SSC 9200 Levelling scale with roller conveyor

# **■TopControl**Everything in motion

## **Technical drawings**







# Top Control Everything in motion





# **Our Service Center** at your side



SSC 9200 Levelling scale



Removal scale

MHP 3000

**IWS 3000** Smart weighing table



Combination scale

MHP 1200 Combination scale



MHP 1300 Combination scale



MHP 2000 Combination scale





MHP 2100

Combination scale



MHP 5200 Combination scale Automatic multibelt scale



**CWT 1000** Automatic checkweigher



**CWT 500** Automatic checkweigher for transport packaging



**ST A500B** Automatic checkweigher for transport packaging



ST EPW310 Dynamic scale for bags

intelligent labelling solutions



intelligent packaging solutions

smart software solutions

GLM-B-S

High-performance labeller



ILS 3000 Labeller for transport packaging



GLT maxx 9000 Labeller for transport packaging



**GPH maxx 7-8-9000** Pallet labeller



ILS 3800 Pallet labeller



**ICS 1000** Automatic gluing machine for carton packs



**IPS:** Line with 4 levels and front weighing tables and MHP 3000 semi-automatic combination scale



IPS: Line with 4 levels and front weighing tables, automatic checkweigher and labeller



IPS small: Line with 2 levels and front weighing tables and automatic checkweigher







